VG Series

LED Vehicle Garage Luminaire

Product Description

Cree VG Series parking garage luminaires are designed to deliver optimal, low glare illumination by intelligently combining an in-house designed optical system consisting of indirect view LEDs, a highly efficient internal reflector and a precisely designed optical lens. Architectural design, quick and easy installation and low total cost of ownership makes the VG Series ideal for both new and existing parking garages.

Applications: Parking structures

Performance Summary

Initial Delivered Lumens: 3,770-5,700 lumens

Input Power: 33 or 54 watts

Efficacy: Up to 114 LPW

Assembled in the U.S.A. of U.S. and imported parts

CRI: Minimum 70 CRI

CCT: 3000K, 4000K, 5700K

Limited Warranty[†]: 10 years on luminaire/10 years on Colorfast DeltaGuard[®] finish

*See http://lighting.cree.com/warranty for warranty terms

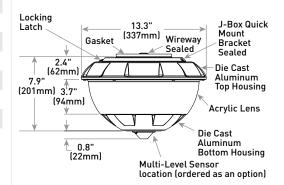
Accessories

Field-Installed		
Bird Shroud VG-BS*	Perimeter Shroud VG-PSSV	Hand-Held Remote XA-SENSREM - For successful implementation of the programmable multi-level option, a minimum of one hand-held remote is required

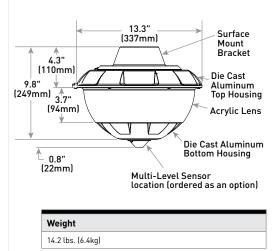
^{*} Must specify finish color. Not available with JB mount



JB Mount



DM Mount



Ordering Information

Example: VG-B-DM-5M-4L-40K-UL-BK

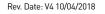
VG	В							
Product	Version	Mounting	Optic	Lumen Package	сст	Voltage	Color Options	Options
VG Vehicle Garage Series	В	DM Surface Direct JB J-Box PD Pendant	5M Type V Medium 5W Type V Wide	4L 3,770 Lumens 6L 5,700 Lumens	30K 3000K 40K 4000K 57K 5700K	UL Universal 120-277V 34 347V	BK Black BZ Bronze SV Silver WH White	PML Programmable Multi-Level - Refer to PML spec sheet for details











Product Specifications

OPTICAL SYSTEM

- Indirect LED array eliminates direct view of highly efficient LEDs
- Precision engineered optical lens provides maximum low glare light distribution
- Internal white or specular optical reflectors provides choices of Type V Medium or Type V Wide distribution
- Comprehensive optical system provides consistent uniformity

CONSTRUCTION & MATERIALS

- Direct mount provided with factory-installed 3' (0.9m) power cord; plug by others
- Direct mount provided with mounting bracket that secures to any suitable surface appropriate for supporting luminaire
- J-Box mount provided with mounting bracket designed to mount directly over existing 4" (102mm) square, rectangular, or octagonal junction boxes only
- Pendant mount includes 66" (1,676mm) wires out of luminaire and is intended to be mounted by 3/4" IP pendant (by others)
- Low profile, lightweight design provides ease of installation
- Constructed of rugged die cast aluminum with integral, weathertight LED driver compartment and high performance heat sink
- Exclusive Colorfast DeltaGuard® finish features an E-Coat epoxy primer
 with an ultra-durable powder topcoat providing excellent resistance to
 corrosion, ultraviolet degradation and abrasion. Black, bronze, silver,
 and white are available
- Weight: See Weight Charts on pages 1 and 2

ELECTRICAL SYSTEM

- Input Voltage: 120-277V or 347V, 50/60Hz
- Power Factor: > 0.9 at full load
- Total Harmonic Distortion: < 20% at full load
- Operating Temperature Range: -40°C +40°C (-40°F +104°F)
- Integral 6kV surge suppression protection standard
- When code dictates fusing, a slow blow fuse or type C/D breaker should be used to address inrush current

REGULATORY & VOLUNTARY QUALIFICATIONS

- cULus Listed
- Suitable for wet locations
- Meets FCC Part 15, Subpart B, Class A standards for conducted and radiated emissions
- Enclosure rated IP66 per IEC 60529 when ordered with JB or PD mounts
- 6kV surge suppression protection tested in accordance with IEEE/ANSI C62.41.2
- Meets Buy American requirements within ARRA
- RoHS compliant (Pending). Consult factory for additional details
- DLC (6L) and DLC Premium (4L) qualified. Please refer to https://www.designlights.org/search/ for most current information
- A CA RESIDENTS WARNING: Cancer and Reproductive Harm www.p65warnings.ca.gov

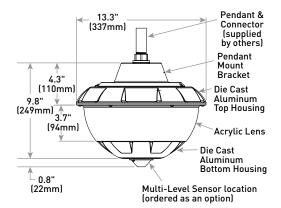
Electrical Data*							
			Total Current (A)				
Lumen Package	System Watts 120-277V, 347V	Efficacy (LPW)	120V	208V	240V	277V	347V
4L	33	114	0.27	0.16	0.14	0.12	0.10
6L	54	106	0.45	0.26	0.22	0.19	0.17

^{*} Electrical data at 25 °C (77 °F). Actual wattage may differ by +/- 10% when operating between 120-277V, 347V +/- 10% at 10 $^{\circ}$ C (77 °F).

VG Series Ambient Adjusted Lumen Maintenance ¹					
Ambient	Initial LMF	25K hr Projected ² LMF	50K hr Projected ² LMF	75K hr Calculated³ LMF	100K hr Calculated³ LMF
0°C (32°F)	1.05	1.03	1.03	1.03	1.03
5°C (41°F)	1.04	1.02	1.02	1.02	1.02
10°C (50°F)	1.03	1.01	1.01	1.01	1.01
15°C (59°F)	1.02	1.00	1.00	1.00	1.00
20°C (68°F)	1.01	0.99	0.99	0.99	0.99
25°C (77°F)	1.00	0.98	0.98	0.98	0.98
30°C (86°F)	0.99	0.97	0.97	0.97	0.97
35°C (95°F)	0.98	0.96	0.96	0.96	0.96
40°C (104°F)	0.97	0.95	0.95	0.95	0.95

¹Lumen maintenance values at 25°C are calculated per TM-21 based on LM-80 data and in-situ luminaire testing. Luminaire ambient temperature factors (LATF) have been applied to all lumen maintenance factors. Please refer to the <u>Temperature Zone Reference Document</u> for outdoor average nighttime ambient conditions.

PD Mount



Weight14.2 lbs. (6.4kg)



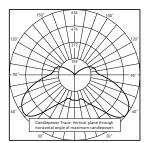
²In accordance with IESNA TM-21-11, Projected Values represent interpolated value based on time durations that are within six times (6X) the IESNA LM-80-08 total test duration (in hours) for the device under testing ((DUT) i.e. the packaged LED chip)

packaged EED finds
in accordance with IESNA TM-21-11, Calculated Values represent time durations that exceed six times (6X) the IESNA
LM-80-08 total test duration (in hours) for the device under testing ([DUT) i.e. the packaged LED chip)


Photometry

All published luminaire photometric testing performed to IESNA LM-79-08 standards by a NVLAP accredited laboratory. To obtain an IES file specific to your project consult: http://lighting.cree.com/products/outdoor/parking-structure/vg-series

5M



CESTL Test Report #: PL12403-001A VG-B-**-5M-4L-30K-UL Initial Delivered Lumens: 3,599

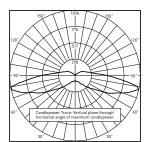


VG-B-**-5M-4L-40K-UL Mounting Height: 10' (3.0m) A.F.G. Initial Delivered Lumens: 3,770 Initial FC at grade

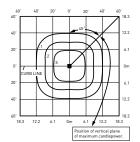
Type V Medium Distribution					
	3000K/4000K/5700K				
Lumen Package	Initial Delivered Lumens*	BUG Ratings** Per TM-15-11			
4L	3,770	B2 U4 G2			
6L	5,700	B2 U4 G3			

^{*} Initial delivered lumens at 25° C (77° F). Actual production yield may vary between -10 and +10% of initial delivered lumens

5W



CESTL Test Report #: PL12404-001A VG-B-**-5W-4L-30K-UL Initial Delivered Lumens: 3,632



VG-B-**-5W-4L-40K-UL Mounting Height: 10' (3.0m) A.F.G. Initial Delivered Lumens: 3,770 Initial FC at grade

Type V Wide Distribution					
	3000K/4000K/5700K				
Lumen Package	Initial Delivered Lumens*	BUG Ratings** Per TM-15-11			
4L	3,770	B2 U3 G3			
6L	5,700	B3 U4 G4			

^{*} Initial delivered lumens at 25°C (77°F). Actual production yield may vary between -10 and +10% of initial delivered lumens

lumens

** For more information on the IES BUG (Backlight-Uplight-Glare) Rating visit:
https://www.ies.org/wp-content/uploads/2017/03/TM-15-11BUGRatingsAddendum.pdf

lumens
** For more information on the IES BUG (Backlight-Uplight-Glare) Rating visit:
https://www.ies.org/wp-content/uploads/2017/03/TM-15-11BUGRatingsAddendum.pdf