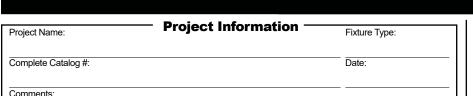
HMWP-DOQ DuraLED Halfmoon Downlight









The DuraGuard HMWP-DOQ cut-off architectural wall luminaire is available with IES Type III distribution designed to replace HID lighting systems from 150w to 250 MH or HPS. Typical wall mounted lighting applications include retail centers, industrial parks, schools and universities, public transit and airports, office buildings and medical facilities. Mounting heights of 12 to 20 feet can be used based on light level and uniformity requirements.

SPECIFICATIONS AND FEATURES:

Die Cast Aluminum Housing with Full Cutoff Front Frame. Nickel-Plated Stainless Steel Hardware.

LISTING & RATINGS:

CSA: Listed for Wet Locations, ANSI/UL 1598, 8750 IP65 Sealed LED Compartment.

FINISH:

Textured Bronze Powdercoat Finish Over a Chromate Conversion Coating. Custom Colors Available Upon Request.

LENS:

Tempered Clear Flat Glass Lens

MOUNTING OPTIONS:

Mount Directly Over a 4" Recessed Outlet Box, Includes Easy-Hang "Two Hands Free" Wall Mounting Bracket with Built-In Level.

DURALED LED:

Aluminum Boards

WATTAGE:

Array: 46.5w, System: 52w



DRIVER:

Electronic Driver, 120-277V, 50/60Hz or 347-480V, 50/60Hz; Less Than 20% THD and PF>0.90. Standard Internal Surge Protection 6kV. 0-10V Dimming Standard for a Dimming Range of 100% to 10%; Dimming Source Current is 150 Microamps.

CONTROLS:

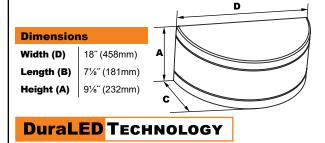
Fixtures Ordered with Factory-Installed Photocell or Motion Sensor Controls are Internally Wired for Switching and/or 1-10V Dimming Within the Housing. Remote Direct Wired Interface of 1-10V Dimming is Not Implied and May Not Be Available, Please Consult Factory. Fixtures are Tested with DuraGuard Controls and May Not Function Properly With Controls Supplied By Others. Fixtures are NOT Designed for Use with Line Voltage Dimmers.

WARRANTY:

5-Year Warranty for -40°C to +40°C Environment.

See Page 2 for Projected Lumen Maintenance Table.





Complete Units Ordering Information Example: HMWP-DOQC1X47U5KCZSP

HMWP-DOQ DuraLED Halfmoon Downlight

HMWP-DOQ	C	1X47			C		
Model	Optics	Wattage	Driver	ССТ	Lens	Color	Options
HMWP-DOQ= DuraLED Halfmoon Downlight	C=Type III	1X47 =47w	U =120-277V H =347-480V	3K =3000K 4K =4000K 5K =5000K	C =Clear Flat Glass Lens	Z=Bronze C=Custom (Consult Factory)	SF=Single Fuse* DF=Double Fuse* SP=Surge Protection

PC3=Photocell, 120-277VAC **BU**=Battery Backup, 90 Minutes*

*120-277V Models Only.





HMWP-DOQ DuraLED Halfmoon Downlight





ACCESSORIES & REPLACEMENT PARTS:



P18103

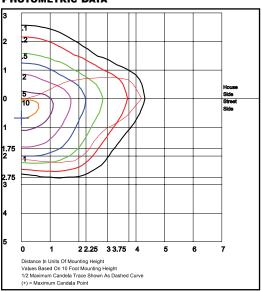
Replacement Parts (Order Separately, Field Installed)

WP35GL Tempered Clear Flat Glass Lens

P18103 120-277VAC Photocell

For Replacement Battery Backup, see the DuraGuard LED Battery Backup Specification Sheet.

PHOTOMETRIC DATA



HMWP-DOQC1X47U5KC

Type III

Grid in MH MH=10 Feet

PHOTOMETRIC PERFORMANCE

(Ca	Wattage atalog Logic)	47W (1X47)		
	Input Watts	52W		
Optic	ССТ	Delivered Lumens		
	3000K	4,552		
C = Type III	4000K	4,736		
C - Type III	5000K	4,921		
	BUG Rating	B1-U1-G1		

PROJECTED LUMEN MAINTENANCE

Data shown for 5000 CCT			Compare to MH			
TM-21-11	Input Watts	Initial	25,000 Hrs	50,000 Hrs	100,000 Hrs	Calculated LED Life
L70 Lumen Maintenance @ 25°C / 77°F		1.00	0.98	0.96	0.91	347,000
L70 Lumen Maintenance @ 50°C / 122°F	52	1.00	0.96	0.91	0.82	168,000
L80 Lumen Maintenance @ 40°C / 104°F		1.00	0.97	0.94	0.88	160,000

NOTES:

1. Projected per IESNA TM-21-11. Data references the extrapolated performance projections for the 525mA base model in a 25°C ambient, based on 10,000 hours of LED testing per IESNA LM-80-08.

2. Compare to MH box indicates suggested Light Loss Factor (LLF) to be used when comparing to Metal Halide (MH) systems.