



Project Name:	Project Information —	Fixture Type:
Complete Catalog #:		Date:
Comments:		

The DuraGuard DRTS Series Round Tapered Steel poles are built from high strength steel tube and are available side drilled for arm mounted area lighting luminaires or with tenon mounts for flood and post top luminaires. Typical area lighting applications include retail centers, industrial parks, schools and universities, public transit and airports, office buildings and medical facilities. Mounting heights of 15 to 25 feet can be used based on selected luminaire application.

#### **SPECIFICATIONS AND FEATURES:**

#### **POLE SPECIFICATIONS:**

Conforms to ASTM-A 500 Grade B: Minimum Yield Strength of 46,000 PSI. Wall Thickness 11 Gauge (.120").

### FINISH:

Textured Architectural Black or Bronze Powdercoat Finish, Baked to Ensure Maximum Paint Adhesion, Hardness and Durability.

#### **ANCHOR BOLTS:**

Anchor Bolts are Included, Sized Based on Pole Data Charts for the Selected Pole Size.

#### HAND HOLE:

Cast Iron Reinforced Hand Hole and Cover with Ground Screw.

### **BASE COVER:**

Poles are Provided With a Two-Piece Formed Steel Base Cover that is Easily Assembled and Fitted Over Pole Base.

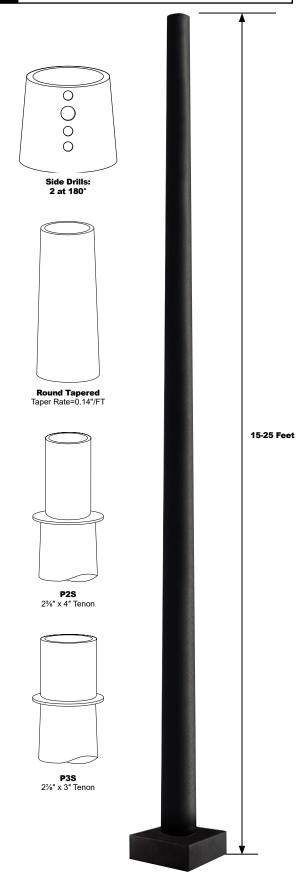
### Pole Length:

Poles are Available in Standard Lengths as Shown in the Order Matrix.

### **MOUNTING OPTIONS:**

Standard Length Poles Include Side Drilled 2@180°, UV-Stabilized Polycarbonate Top Cover and Hole Plugs for Unused Drilling Locations.

Poles Can Be Side Drilled for  $3@120^\circ$  For  $2@90^\circ$ ,  $3@90^\circ$ , or  $4@90^\circ$ , a PTASUNV (Z, B) Must Be Ordered with P2 Tenon on Pole, Includes Hole Plugs for Unused Drilling Locations.







Complete Units Ordering Information Example: **DRTS20572911ZP2** 

### **DRTS Round Tapered Steel Poles**

DRTS					
Model	Height/Shaft/Gauge (Pick One)	Color	Pole Top Mounting	Drill Template	Options
<b>DRTS</b> =Tapered Round Steel Pole	<b>15502911</b> =15′, 5.0" Base x 2.9" Top, 11 Ga. <b>20572911</b> =20′, 5.7" Base x 2.9" Top, 11 Ga. <b>25642911</b> =25′, 6.4" Base x 2.9" Top, 11 Ga.		D2=Drilled 2 Sides at 180° with Plugs (3) (Use for Single & 2 @ 180° Mounting) DT=Drilled 3 Sides at 120° with Plugs (3) P0=Pole Top as 2.9" O.D Tenon (4) P2=Steel 2% x 4"H Tenon (5) P3=Steel 2% x 3"H Tenon (5)	(Leave Blank)=Poles with P0, P2 or P3 Tenon S=Standard Arm/Accessories, For FLEM Arm Mount (6) D=Kitty Hawk Arm KH25 (6) E=Kitty Hawk Arm KH45 (6) C=Custom (Specify)	(Leave Blank)=No Options LAB=Less Anchor Bolts (7) LBC=Less Base Cover (7) PAB=Preship Anchor Bolts (8)

### NOTES:

- (1) 20 ft and 25 ft models
- (2) 15 ft and 20 ft models
- (3) Includes black plastic pole cap. Note that DRTS Poles come drilled for both D and E Drill Template option in a single universal pattern
- (4) Pole top may be usesd as tenon mount for fixtures that fit to P3 Tenons.
- (5) Tenon mounted to pole with 2 bolts
- (6) See Arm Template Diagrams for dimensions and fixture series that apply.
- (7) All poles include anchor bolts standard, consult dimension table for size based on pole dimensions
- (8) Pole must be ordered to select this option (not available for accessory parts anchor bolt orders)

Default Pole Catalog #: DRTS(Height/Shaft/Gauage)(Color)P0

## **POLE TOP MOUNTING:**





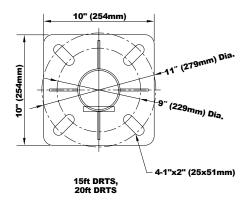
### WIND LOADING AND DIMENSIONAL DATA:

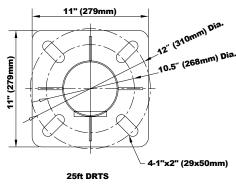
	Pole Desci	ription			90 N	MPH	100	MPH	110	MPH	120	ИРН	130	MPH	140	MPH	
Catalog Logic	Mounting Height	Base O.D. (Inches)	Top O.D. (Inches)	Base O.D. (Inches)	Wall Thickness (Gauge)	Max Weight (LBS)	Max EPA (SQ FT)	Max Weight (LBS)	Structure Weight (LBS)								
15502911	15'	5.0"	2.9"	11"	17.3	433	14.2	355	11.8	294	10.0	319	8.7	218	7.8	194	103
20572911	20'	5.7"	2.9"	11"	11.9	296	9.8	244	8.0	201	6.8	191	5.8	145	5.0	124	145
25642911	25'	6.4"	2.9"	11"	8.1	203	6.7	167	5.5	137	4.6	115	3.8	96	3.2	79	187

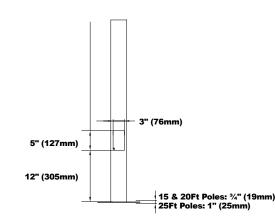
#### NOTES:

- 1. Maximum EPA (Effective Projected Area) and weight values are based on AASHTO 2009 LTS-5.
- 2. Consult factory on loading criteria for pole top mounted luminaires and/or brackets.
- 3. Variations from sizes above are available upon inquiry at the factory.
- Satisfactory performance of poles is dependent upon the pole being properly attached to a supporting foundation of adequate design.
   Structure weight is a nominal value which includes the pole shaft and base plate only.

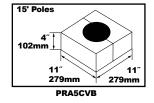
### **POLE DATA:**

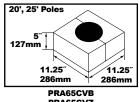






Shaft Base Size	Bolt Circle A	Base Size B	Base Thickness C	Bolt Projection	Anchor Bolt Size
15 Ft, 11 Gauge	9"-11" (229-279mm)	10" (254mm)	3/4"	4"	M20 x 27½"
20 Ft, 11 Gauge	9"-11" (229-279mm)	10" (254mm)	3/4"	4"	M20 x 27½"
25 Ft, 11 Gauge	11"-12" (279-305mm)	11" (279mm)	1"	4"	M22 x 33"





Specifications subject to change without notice.





	— Drainat Information ——	
Project Name:	<ul><li>Project Information</li></ul>	Fixture Type:
,		31
Complete Catalog #:		Date:
Comments:		

# PB Series (15Ft DRTS Only)

### Cast Aluminum Decorative Clamshell Bases

Decorative Clamshell Bases are designed to create a clean decorative look and cover pole base anchoring hardware. Two styles are available in matching finish to coordinate with pole selection.

### **SPECIFICATIONS AND FEATURES:**

### **CLAMSHELL BASES:**

Die cast aluminum, Stainless Steel Hardware. PBR1 and PBS1 include sets of inserts that allow use on 15ft DRTS Round Tapered Steel Pole only. **Does not fit 20 or 25ft Poles.** 

#### FINISH:

Textured architectural powdercoat finish, baked to ensure maximum paint adhesion, hardness and durability.

#### POLE FIT:

Bases are designed to fit poles based on dimensions shown.

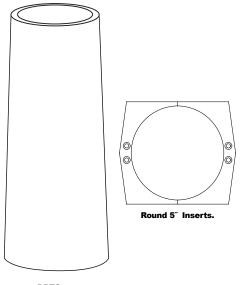




Complete Units Ordering Information Example: **PBR1B** 

Model Color

PBR1=Round Base
PBS1=Square Base B=Black
C=Custom (Consult Factory)



DRTS 15 Ft Pole Only





### Round Tapered Steel Pole Mounting Options Order Separately, field installed.

### SPOKE BRACKETS AND BULLHORNS:

Bronze Finish, Spoke Bracket have 7" Arms. Fit 23/4" (P2) Tenons.





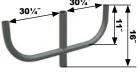
PTSB3120SZ\*




90° Arms PTSB490SZ\*



180° Double Bullhorn POLEACC040 Wt lbs 17, EPA 0.9



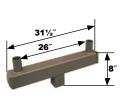
180° Triple Bullhorn POLEACC041 Wt lbs 27, EPA 1.5



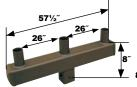
POLEACC041C Wt lbs 38, EPA 2.2

#### **VERTICAL TENON POLE TOP FITTERS:**


4" High Vertical Tenons, Bronze Finish, Fit 2%" (P2) Tenons



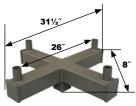
4" Twin Square POLEACC037 Wt lbs 25, EPA 1.0



4" Triple Square POLEACC037B Wt lbs 40, EPA 1.9



4" 180° Quad Square POLEACC041A Wt lbs 56, EPA 2.7



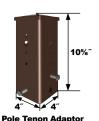
4" 90° Quad Square Vertical Tenon POLEACC038 Wt lbs 44. EPA 1.1

### **TENON ADAPTORS:**

Fit 2%" (P2) Tenons



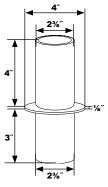
Retrofit Tenon Adaptor **PSRTNB** 



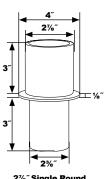
PTASUNV(Z, B) Z=Bronze, B=Black

Note: Required for Side Mounting 2@90°, 3@90°, 4@90° on P2 Tenon

### **VERTICAL TENON POLE TOP FITTERS:**



2%" Single Round Vertical Tenon (P2) P2SZ



2%" Single Round Vertical Tenon (P3) P3SB

**FITS DRTS POLES** 

### REPLACEMENT PARTS

Replacement Parts (Order Separately, Field Installed)					
P2SZ	P2 Steel Tenon, Bolt in with 2 Bolts Bronze Finish				
P3SB	P3 Steel Tenon, Bolt in with 2 Bolts Black Finish				
DRTS35CB	Top Cap for Round Tapered Steel Poles, Plastic, 3.5" Dia.				
PRA5CVB	15Ft DRTS Pole Square Formed Aluminum 2-Piece Base, Black Finish				
PRA65CVB	20 & 25Ft DRTS Pole Square Formed Aluminum 2-Piece Base, Black Finish				
PRA65CVZ	20 & 25Ft DRTS Pole Square Formed Aluminum 2-Piece Base, Bronze Finish				
PAB34X30	Anchor Bolt for DRTS 15Ft and 20Ft Pole				
PAB1X36	Anchor Bolt for DRTS 25Ft Pole				



PRA5CVB, PRA65CVB, PRA65CVZ

<sup>\*</sup>Non-stock item. Consult factory for lead time.



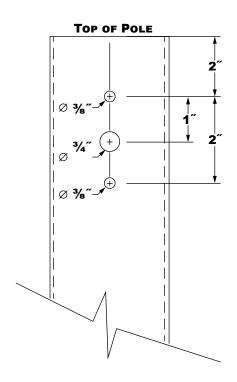


# **Pole Drill Templates**

### For Use with FLEM Arms

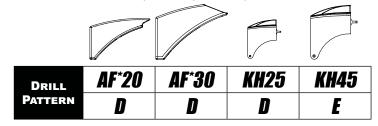


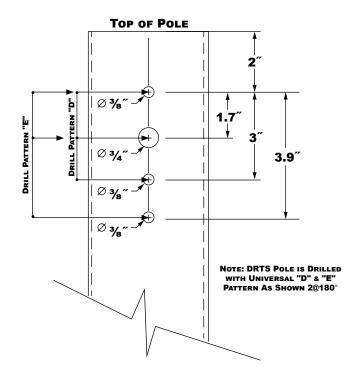
Standard



Pole Drill Pattern "S" For Fixture Series: AL35, 12AL, 16AL

### For Use with KH25, KH45, AF\*20, AF\*30 Arms





Pole Drill Pattern "D" For Fixture Series: KH15, KH25, AD25, KH40, AFR20, AFS20, AFR30, AFS30 Pole Drill Pattern "E" For KH45 Series

For DRTS Poles

NOT TO SCALE.