

## **Technical data sheet** Stationary bar code reader Part no.: 50109912 BCL 500i OL 100



The Sensor People In der Braike 1, 73277 Owen

Leuze electronic GmbH + Co. KG info@leuze.com • www.leuze.com Phone: +49 7021 573-0 • Fax: +49 7021 573-199

We reserve the right to make technical changes eng • 2023-02-03

## **Technical data**

#### Basic data

Basic data	
Series	BCL 500i
Functions	
Functions	Alignment mode
	AutoConfig
	AutoControl
	AutoReflAct
	Code fragment technology
	LED indicator
	Reference code comparison
Characteristic parameters	
MTTF	42.4 years
Read data	
Code types, readable	2/5 Interleaved
	Codabar
	Code 128
	Code 39
	Code 93
	EAN 128
	EAN 8/13
	EAN Addendum
	GS1 Databar Expanded
	GS1 Databar Limited
	GS1 Databar Omnidirectional
	UPC
Scanning rate, typical	1,000 scans/s
Bar codes per reading gate, max. number	64 Piece(s)
Optical data	
Reading distance	1,000 2,400 mm
Light source	Laser, Red
Wavelength	650 nm
Laser class	2, IEC/EN 60825-1:2007
Transmitted-signal shape	Continuous
Bar code contrast (PCS)	60 %
Modulus size	0.7 1 mm
Reading method	Oscillating-mirror scanner
Scanning rate	800 1,200 scans/s
Beam deflection	Via rotating polygon wheel + stepping motor with mirror
Light beam exit	Zero position at side at angle less than

#### Zero position at side at angle less than 90° 10 Hz Oscillating mirror frequency Max. swivel angle 40 ° **Electrical data**

Protective circuit

Performance data Supply voltage U<sub>B</sub> Power consumption, max. 10 ... 30 V, DC

14 W

Polarity reversal protection

# Leuze

Innute/cutnute coloctable	
Inputs/outputs selectable Output current, max.	100 mA
Number of inputs/outputs selecta	
Voltage type, outputs	DC
Switching voltage, outputs	Typ. U <sub>B</sub> / 0 V
Voltage type, inputs	DC
Switching voltage, inputs	Typ. U <sub>B</sub> / 0 V
Input current, max.	8 mA
input current, max.	0.11/1
nterface	
уре	MultiNet Plus, RS 232, RS 422, RS 485
RS 232	
Function	Process
Transmission speed	4,800 115,400 Bd
Data format	Adjustable
Start bit	1
Data bit	7,8
Stop bit	1.2
Parity	None
Transmission protocol	Adjustable
Data encoding	ASCII
RS 422	
Function	Process
Transmission speed	4,800 115,400 Bd
Data format	Adjustable
Start bit	1
Data bit	7, 8 data bits
Stop bit	1, 2 stop bits
Transmission protocol	Adjustable
Data encoding	ASCII
RS 485	
Function	Process
Transmission speed	57,600 Bd
Data format	Fixed
Start bit	1
Data bit	9 data bits
Stop bit	1 stop bit
Parity	None
Transmission protocol	Fixed
Data encoding	ASCII
Service interface	
уре	USB
USB	
Function	Configuration via software
	Service
Connection	
lumber of connections	5 Piece(s)
Connection 1	
Function	Service interface
Function Type of connection	USB
Function	

The Sensor People In der Braike 1, 73277 Owen

Leuze electronic GmbH + Co. KG info@leuze.com • www.leuze.com Phone: +49 7021 573-0 • Fax: +49 7021 573-199

## **Technical data**

# Leuze

Connection 2	
Function	Signal IN
	Signal OUT
Type of connection	Connector
Designation on device	SW IN/OUT
Thread size	M12
Туре	Female
Material	Metal
No. of pins	5 -pin
Encoding	A-coded
5	
Connection 3	
Function	Signal IN
	Signal OUT
	Voltage supply
Type of connection	Connector
Designation on device	PWR
Thread size	M12
Туре	Male
Material	Metal
No. of pins	5 -pin
Encoding	A-coded
Connection 4	
Function	BUS IN
Type of connection	Connector
Designation on device	HOST / BUS IN
Thread size	M12
Туре	Male
Material	Metal
No. of pins	5 -pin
Encoding	B-coded
Connection 5	
Function	BUS OUT
Type of connection	Connector
Designation on device	BUS OUT
Thread size	M12
Туре	Female
No. of pins	5 -pin

#### Type of display LED Monochromatic graphical display, 128x64 pixel, with background lighting Number of LEDs 2 Piece(s) Type of configuration Via web browser **Operational controls** Button(s) **Environmental data** Ambient temperature, operation 0 ... 40 °C Ambient temperature, storage -20 ... +70 °C Relative humidity (non-condensing) 90 % Extraneous light tolerance on the bar 2,000 lx code, max. Certifications Degree of protection IP 65 **Protection class** III Certifications c UL US Test procedure for EMC in accordance EN 55022 with standard EN 61000-4-2, -3, -4, -6 Test procedure for shock in IEC 60068-2-27, test Ea accordance with standard Test procedure for continuous shock IEC 60068-2-29, test Eb in accordance with standard Test procedure for vibration in IEC 60068-2-6, test Fc accordance with standard Classification Customs tariff number 84719000 ECLASS 5.1.4 27280102 ECLASS 8.0 27280102 ECLASS 9.0 27280102 ECLASS 10.0 27280102 ECLASS 11.0 27280102 ECLASS 12.0 27280102

27280102

EC002550

EC002550

EC002550

EC002550

**Operation and display** 

#### Mechanical data

Design	Cubic
Dimension (W x H x L)	173 mm x 84 mm x 147 mm
Housing material	Metal
Metal housing	Aluminum
Lens cover material	Glass
Net weight	1,500 g
Housing color	Red
	Silver
Type of fastening	Dovetail grooves
	Mounting thread
	Via optional mounting device

ECLASS 13.0

**ETIM 5.0** 

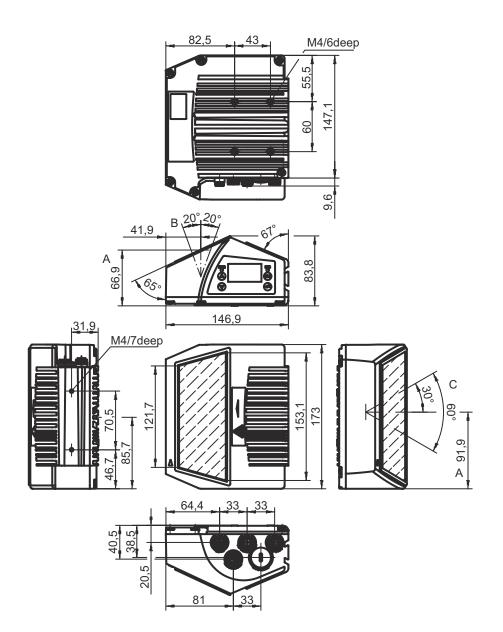
**ETIM 6.0** 

**ETIM 7.0** 

**ETIM 8.0** 

## **Dimensioned drawings**

All dimensions in millimeters



## **Electrical connection**

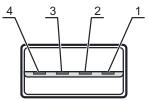
#### Connection 1

SERVICE

Function	Service interface
Type of connection	USB
Connector type	USB 2.0 Standard-A

#### Pin Pin assignment

1 +5 V DC   2 DData   3 D+-Data   4 GND		
B D+ - Data	1	+5 V DC
	2	D Data
4 GND	3	D+ - Data
	4	GND



## **Electrical connection**

#### **Connection 2**

SW IN/OUT

Function	Signal IN
	Signal OUT
Type of connection	Connector
Thread size	M12
Туре	Female
Material	Metal
No. of pins	5 -pin
Encoding	A-coded

#### Pin Pin assignment

1	VOUT
2	SWIO 1
3	GND
4	SWIO 2
5	FE

**PWR** 

# 3

#### **Connection 3**

Function	Signal IN
	Signal OUT
	Voltage supply
Type of connection	Connector
Thread size	M12
Туре	Male
Material	Metal
No. of pins	5 -pin
Encoding	A-coded

#### Pin **Pin assignment** 1 VIN

2	SWIO 3
3	GND
4	SWIO 4
5	FE

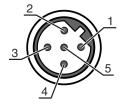
#### **Connection 4** HOST / BUS IN Function BUS IN Type of connection Connector Thread size M12 Туре Male Material Metal No. of pins 5 -pin

B-coded

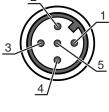
#### Pin Pin assignment CTS / RX+ 1

Encoding

2	TxD/Tx-	
3	GND_H	
4	RTS/TX+	
5	RxD/RX-	



## Leuze



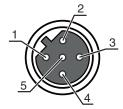
## **Electrical connection**

#### Connection 5

**BUS OUT** 

Function	BUS OUT	
Type of connection	Connector	
Thread size	M12	
Туре	Female	
Material	Metal	
No. of pins	5 -pin	
Encoding	B-coded	

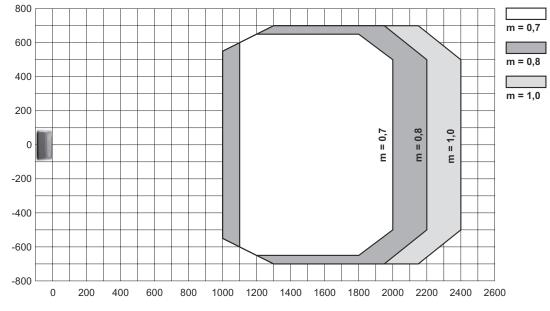
Pin	Pin assignment					
1	V CC485					
2	RS 485 B					
3	GND 485					
4	RS 485 A					
5	FE					



Leuze

## Diagrams

#### Reading field curve



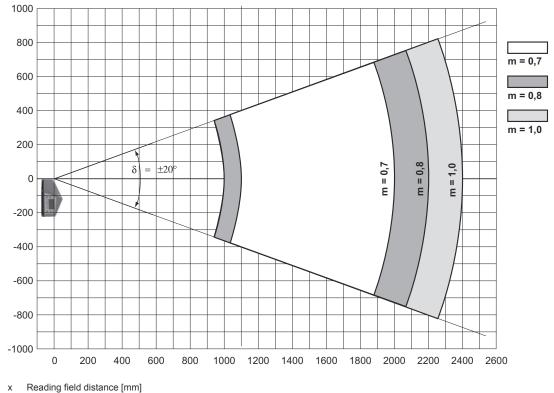
x Reading field distance [mm]

y Reading field width [mm]

## Diagrams

# Leuze

#### Lateral reading field curve



y Reading field height [mm]

## **Operation and display**

LED	Display	Meaning
1 PWR	Off	Device switched off
	Green, flashing	Device ok, initialization phase
	Green, continuous light	Device OK
	Orange, continuous light	Service operation
	Red, flashing	Device OK, warning set
	Red, continuous light	Device error
2 BUS	Off	No supply voltage
	Green, flashing	Initialization
	Green, continuous light	Bus operation ok
	Red, flashing	Communication error
	Red, continuous light	Network error

## Part number code

Part designation: BCL XXXX YYZ AAA B



BCL	Operating principle BCL: bar code reader
XXXX	Series/interface (integrated fieldbus technology) 500i: RS 232 / RS 422 / RS 485 (multiNet master) 501i: RS 485 (multiNet slave) 504i: PROFIBUS DP 508i: EtherNet TCP/IP, UDP 548i: PROFINET RT 558i: EtherNet/IP
YY	Scanning principle S: line scanner (single line) O: oscillating-mirror scanner (oscillating mirror)
Z	Optics N: High Density (close) M: Medium Density (medium distance) F: Low Density (remote) L: Long Range (very large distances)
ΑΑΑ	Beam exit 100: lateral 102: front
В	Special equipment H: With heating
Note	

#### Notes

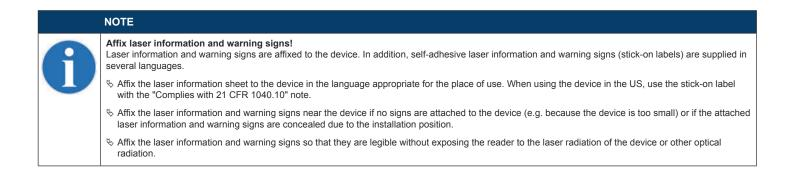
	Observe intended use!
	✤ This product is not a safety sensor and is not intended as personnel protection.
	by The product may only be put into operation by competent persons.
<u> </u>	♦ Only use the product in accordance with its intended use.

A list with all available device types can be found on the Leuze website at www.leuze.com.

ATTENTION! LASER RADIATION - CLASS 2 LASER PRODUCT
Do not stare into beam! The device satisfies the requirements of IEC 60825-1:2007 (EN 60825-1:2007) safety regulations for a product of laser class 2 as well as the U.S. 21 CFR 1040.10 regulations with deviations corresponding to Laser Notice No. 50 from June 24, 2007.
Never look directly into the laser beam or in the direction of reflected laser beams! If you look into the beam path over a longer time period, there is a risk of injury to the retina.
∜ Do not point the laser beam of the device at persons!
& Interrupt the laser beam using a non-transparent, non-reflective object if the laser beam is accidentally directed towards a person.
& When mounting and aligning the device, avoid reflections of the laser beam off reflective surfaces!
& CAUTION! Use of controls or adjustments or performance of procedures other than specified herein may result in hazardous light exposure.
∜ Observe the applicable statutory and local laser protection regulations.
✤ The device must not be tampered with and must not be changed in any way. There are no user-serviceable parts inside the device. Repairs must only be performed by Leuze electronic GmbH + Co. KG.

### Notes

# Leuze



#### Accessories

#### Connection technology - Connection cables

 Part no.	Designation	Article	Description
50132079	KD U-M12-5A-V1- 050	Connection cable	Connection 1: Connector, M12, Axial, Female, A-coded, 5 -pin Connector, LED: No Connection 2: Open end Shielded: No Cable length: 5.000 mm Sheathing material: PVC

#### Connection technology - Interconnection cables

	Part no.	Designation	Article	Description
 	50107726	KB USB A - USB A	Interconnection cable	Suitable for interface: USB Connection 1: USB Connection 2: USB Shielded: Yes Cable length: 1,800 mm Sheathing material: PVC
	50135254	KDS PB-M12-4A- M12-4A-P3-050	Interconnection cable	Suitable for interface: PROFIBUS DP Connection 1: Connector, M12, Axial, Female, B-coded, 5 -pin Connection 2: Connector, M12, Axial, Male, B-coded, 4 -pin Shielded: Yes Cable length: 5,000 mm Sheathing material: PUR

### Connection technology - Terminating resistors

 Part no.	Designation	Article	Description
50038539	TS 02-4-SA	Terminator plug	Suitable for: MultiNet Plus, PROFIBUS DP Function: Bus termination Connection 1: Connector, M12, Axial, Male, B-coded, 4 -pin

#### Accessories

# Leuze

## Mounting technology - Other

 Part no.	Designation	Article	Description
50111224	BT 59	Mounting bracket	Fastening, at system: Groove mounting Mounting bracket, at device: Clampable Material: Metal Shock absorber: No

#### Services

	Part no.	Designation	Article	Description
D S	S981020	CS30-E-212	Hourly rate	Details: Compilation of the application data, selection and suggestion of suitable sensor system, drawing prepared as assembly sketch. Conditions: Completed questionnaire or project specifications with a description of the application have been provided. Restrictions: Travel and accommodation charged separately and according to expenditure.
	S981014	CS30-S-110	Start-up support	Details: Performed at location of customer's choosing, duration: max. 10 hours. Conditions: Devices and connection cables are already mounted, price not including travel costs and, if applicable, accommodation expenses. Restrictions: No mechanical (mounting) and electrical (wiring) work performed, no changes (attachments, wiring, programming) to third-party components in the nearby environment.
	S981019	CS30-T-110	Product training	Details: Location and content to be agreed upon, duration: max. 10 hours. Conditions: Price not including travel costs and, if applicable, accommodation expenses. Restrictions: Travel costs and accommodation expenses charged separately and according to expenditure.
	S981021	CS30-V-212	Hourly rate	Details: REA evaluation with creation of a test report, evaluation of the code quality. Conditions: Original bar codes to be provided by the client.



以 A list with all available accessories can be found on the Leuze website in the Download tab of the article detailed page.