Leuze

Technical data sheet Stationary bar code reader Part no.: 50105518 BCL 508i OM 100 H



The Sensor People In der Braike 1, 73277 Owen

Leuze electronic GmbH + Co. KG info@leuze.com • www.leuze.com Phone: +49 7021 573-0 • Fax: +49 7021 573-199

We reserve the right to make technical changes eng • 2023-02-03

Technical data

Basic data

Basic data	
Series	BCL 500i
Special version	
Special version	Heating
Functions	
Functions	Alignment mode
	AutoConfig
	AutoControl
	AutoReflAct
	Code fragment technology
	Heating
	LED indicator
	Reference code comparison
Characteristic parameters	
MTTF	42.4 years
Read data	
Code types, readable	2/5 Interleaved
	Codabar
	Code 128
	Code 39
	Code 93
	EAN 128
	EAN 8/13
	EAN Addendum
	GS1 Databar Expanded
	GS1 Databar Limited
	GS1 Databar Omnidirectional
	UPC
Scanning rate, typical	1,000 scans/s
Bar codes per reading gate, max. number	64 Piece(s)
Optical data	
Reading distance	300 1,000 mm
Light source	Laser, Red
Wavelength	650 nm
Laser class	2, IEC/EN 60825-1:2007
Transmitted-signal shape	Continuous
Bar code contrast (PCS)	60 %

de contrast (P 0 % Modulus size 0.35 ... 0.8 mm Oscillating-mirror scanner Reading method Scanning rate 800 ... 1,200 scans/s Via rotating polygon wheel + stepping Beam deflection motor with mirror Zero position at side at angle less than Light beam exit 90° Oscillating mirror frequency 10 Hz Max. swivel angle 40 ° **Electrical data** Protective circuit Polarity reversal protection

Performance data Supply voltage U_B Power consumption, max.

24 V, DC, -20 ... +20 % 75 W

Inputs/outputs selectable Output current, max. 100 mA Number of inputs/outputs selectable 4 Piece(s) Voltage type, outputs DC Switching voltage, outputs DC Voltage type, inputs DC Switching voltage, inputs Typ. U_B / 0 V Input current, max. 8 mA

Leuze

Interface

Туре	Ethernet
Ethernet	
Architecture	Client
	Server
Address assignment	DHCP
	Manual address assignment
Transmission speed	10 Mbit/s
	100 Mbit/s
Function	Process
Switch functionality	Integrated
Transmission protocol	TCP/IP

Service interface

-

Туре	USB
USB	
Function	Configuration via software
	Service
Connection	
Number of connections	5 Piece(s)
Connection 1	
Function	Service interface
Type of connection	USB
Designation on device	SERVICE
Connector type	USB 2.0 Standard-A
Connection 2	
Function	Signal IN
	Signal OUT
Type of connection	Connector
Designation on device	SW IN/OUT
Thread size	M12
Туре	Female
Material	Metal
No. of pins	5 -pin
Encoding	A-coded
Connection 3	
Function	Signal IN
	Signal OUT
	Voltage supply
Type of connection	Connector
Designation on device	PWR
Thread size	M12
Туре	Male
Material	Metal
No. of pins	5 -pin
Encoding	A-coded

info@leuze.com • www.leuze.com W Phone: +49 7021 573-0 • Fax: +49 7021 573-199 ei

We reserve the right to make technical changes eng • 2023-02-03

Technical data

Connection 4 BUS IN Function Type of connection Connector HOST / BUS IN Designation on device M12 Thread size Туре Female Material Metal No. of pins 4 -pin Encoding D-coded **Connection 5** BUS OUT Function Type of connection Connector BUS OUT Designation on device Thread size M12

Female

4 -pin

Mechanical data

Type No. of pins

Design	Cubic
Dimension (W x H x L)	173 mm x 84 mm x 147 mm
Housing material	Metal
Metal housing	Aluminum
Lens cover material	Glass
Net weight	1,500 g
Housing color	Red
	Silver
Type of fastening	Dovetail grooves
	Mounting thread
	Via optional mounting device

Operation and display

Type of display	LED
	Monochromatic graphical display, 128x64 pixel, with background lighting
Number of LEDs	2 Piece(s)
Type of configuration	Via web browser
Operational controls	Button(s)

Environmental data

Ambient temperature, storage -20 +70 °C Relative humidity (non-condensing) 90 % Extraneous light tolerance on the bar code, max. 2,000 lx	Ambient temperature, operation	-35 40 °C
Extraneous light tolerance on the bar 2,000 lx	Ambient temperature, storage	-20 +70 °C
	Relative humidity (non-condensing)	90 %
	0	2,000 lx

Leuze

Certifications

Degree of protection	IP 65
Protection class	III
Certifications	c UL US
Test procedure for EMC in accordance	EN 55022
with standard	EN 61000-4-2, -3, -4, -6
Test procedure for shock in accordance with standard	IEC 60068-2-27, test Ea
Test procedure for continuous shock in accordance with standard	IEC 60068-2-29, test Eb
Test procedure for vibration in accordance with standard	IEC 60068-2-6, test Fc

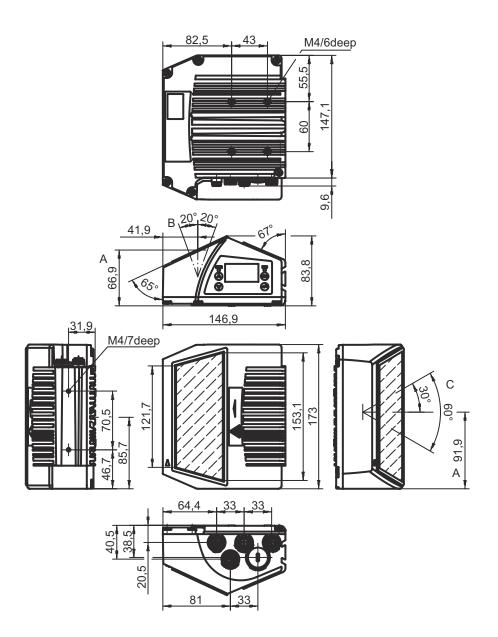
Classification

Customs tariff number	84719000
ECLASS 5.1.4	27280102
ECLASS 8.0	27280102
ECLASS 9.0	27280102
ECLASS 10.0	27280102
ECLASS 11.0	27280102
ECLASS 12.0	27280102
ECLASS 13.0	27280102
ETIM 5.0	EC002550
ETIM 6.0	EC002550
ETIM 7.0	EC002550
ETIM 8.0	EC002550

Dimensioned drawings

Leuze

All dimensions in millimeters



Electrical connection

Connection 1

SERVICE

Function	Service interface
Type of connection	USB
Connector type	USB 2.0 Standard-A

Pin Pin assignment

1 +5 V DC 2 D Data 3 D+- Data 4 GND		
3 D+ - Data	1	+5 V DC
	2	D Data
4 GND	3	D+ - Data
	4	GND



Electrical connection

Connection 2

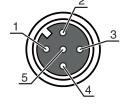
SW IN/OUT

Function	Signal IN
	Signal OUT
Type of connection	Connector
Thread size	M12
Туре	Female
Material	Metal
No. of pins	5 -pin
Encoding	A-coded

Pin Pin assignment

1	VOUT
2	SWIO 1
3	GND
4	SWIO 2
5	FE

PWR



Connection 3

Function	Signal IN
	Signal OUT
	Voltage supply
Type of connection	Connector
Thread size	M12
Туре	Male
Material	Metal
No. of pins	5 -pin
Encoding	A-coded

Pin Pin assignment 1 VIN

2	SWIO 3
3	GND
4	SWIO 4
5	FE

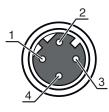
Connection 4

HOST / BUS IN

Function	BUS IN
Type of connection	Connector
Thread size	M12
Туре	Female
Material	Metal
No. of pins	4 -pin
Encoding	D-coded

Pin Pin assignment

1	TD+
2	RD+
3	TD-
4	RD-



Leuze

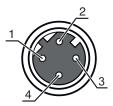
Leuze electronic GmbH + Co. KG info@leuze.com • www.leuze.com The Sensor People In der Braike 1, 73277 Owen

Electrical connection

Function	BUS OUT
Type of connection	Connector
Thread size	M12
Туре	Female
Material	Metal
No. of pins	4 -pin
Encoding	D-coded

BUS OUT

Pin Pin assignment TD+ RD+ TD-RD-



Diagrams

1 2

3

4

Connection 5

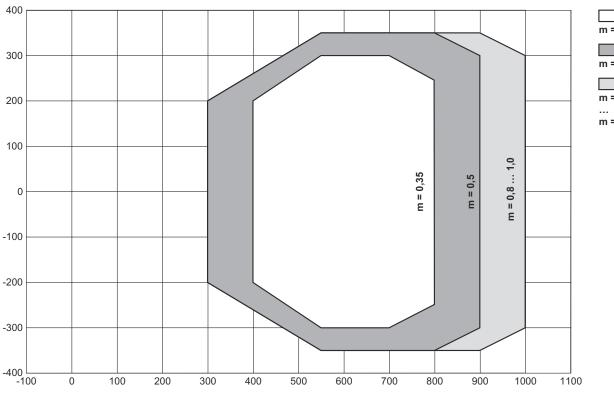
Reading field curve

Reading field distance [mm]

Reading field width [mm]

х

y

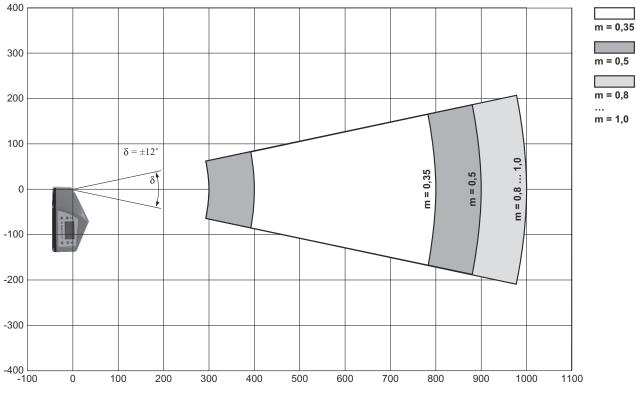


m = 0,35 m = 0,5 m = 0,8



Diagrams

Lateral reading field curve



x Reading field distance [mm]

y Reading field height [mm]

Operation and display

LED	Display	Meaning	
1 PWR	Off	Device switched off	
	Green, flashing	Device ok, initialization phase	
	Green, continuous light	Device OK	
	Orange, continuous light	Service operation	
	Red, flashing	Device OK, warning set	
	Red, continuous light	Device error	
2 BUS	Off	No supply voltage	
	Green, flashing	Initialization	
	Green, continuous light	Bus operation ok	
	Red, flashing	Communication error	
	Red, continuous light	Network error	

Leuze

Part number code

Part designation: BCL XXXX YYZ AAA B



BCL	Operating principle BCL: bar code reader
ХХХХ	Series/interface (integrated fieldbus technology) 500i: RS 232 / RS 422 / RS 485 (multiNet master) 501i: RS 485 (multiNet slave) 504i: PROFIBUS DP 508i: EtherNet TCP/IP, UDP 548i: PROFINET RT 558i: EtherNet/IP
YY	Scanning principle S: line scanner (single line) O: oscillating-mirror scanner (oscillating mirror)
z	Optics N: High Density (close) M: Medium Density (medium distance) F: Low Density (remote) L: Long Range (very large distances)
ΑΑΑ	Beam exit 100: lateral 102: front
В	Special equipment H: With heating
Note	

Notes

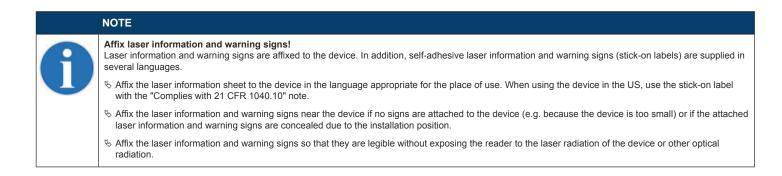
Observe intended use!
 This product is not a safety sensor and is not intended as personnel protection. The product may only be put into operation by competent persons. Only use the product in accordance with its intended use.

♦ A list with all available device types can be found on the Leuze website at www.leuze.com.

	ATTENTION! LASER RADIATION - CLASS 2 LASER PRODUCT
	Do not stare into beam! The device satisfies the requirements of IEC 60825-1:2007 (EN 60825-1:2007) safety regulations for a product of laser class 2 as well as the U.S. 21 CFR 1040.10 regulations with deviations corresponding to Laser Notice No. 50 from June 24, 2007.
	Never look directly into the laser beam or in the direction of reflected laser beams! If you look into the beam path over a longer time period, there is a risk of injury to the retina.
	✤ Do not point the laser beam of the device at persons!
	✤ Interrupt the laser beam using a non-transparent, non-reflective object if the laser beam is accidentally directed towards a person.
	Nhen mounting and aligning the device, avoid reflections of the laser beam off reflective surfaces!
	S CAUTION! Use of controls or adjustments or performance of procedures other than specified herein may result in hazardous light exposure.
	♦ Observe the applicable statutory and local laser protection regulations.
	 The device must not be tampered with and must not be changed in any way. There are no user-serviceable parts inside the device. Repairs must only be performed by Leuze electronic GmbH + Co. KG.

Notes





Accessories

Connection technology - Connection cables

 Part no.	Designation	Article	Description
50132079	KD U-M12-5A-V1- 050	Connection cable	Connection 1: Connector, M12, Axial, Female, A-coded, 5 -pin Connector, LED: No Connection 2: Open end Shielded: No Cable length: 5.000 mm Sheathing material: PVC

Connection technology - Interconnection cables

	Part no.	Designation	Article	Description
	50107726	KB USB A - USB A	Interconnection cable	Suitable for interface: USB Connection 1: USB Connection 2: USB Shielded: Yes Cable length: 1,800 mm Sheathing material: PVC
	50137077	KSS ET-M12-4A- M12-4A-P7-020	Interconnection cable	Suitable for interface: Ethernet Connection 1: Connector, M12, Axial, Male, D-coded, 4 -pin Connection 2: Connector, M12, Axial, Male, D-coded, 4 -pin Shielded: Yes Cable length: 2.000 mm Sheathing material: PUR
	50137078	KSS ET-M12-4A- M12-4A-P7-050	Interconnection cable	Suitable for interface: Ethernet Connection 1: Connector, M12, Axial, Male, D-coded, 4 -pin Connection 2: Connector, M12, Axial, Male, D-coded, 4 -pin Shielded: Yes Cable length: 5,000 mm Sheathing material: PUR
	50135081	KSS ET-M12-4A- RJ45-A-P7-050	Interconnection cable	Suitable for interface: Ethernet Connection 1: Connector, M12, Axial, Male, D-coded, 4 -pin Connection 2: RJ45 Shielded: Yes Cable length: 5,000 mm Sheathing material: PUR

Accessories

Leuze

Mounting technology - Other

 Part no.	Designation	Article	Description
50111224	BT 59	Mounting bracket	Fastening, at system: Groove mounting Mounting bracket, at device: Clampable Material: Metal Shock absorber: No

Services

	Part no.	Designation	Article	Description
D-	S981020	CS30-E-212	Hourly rate	Details: Compilation of the application data, selection and suggestion of suitable sensor system, drawing prepared as assembly sketch. Conditions: Completed questionnaire or project specifications with a description of the application have been provided. Restrictions: Travel and accommodation charged separately and according to expenditure.
	S981014	CS30-S-110	Start-up support	Details: Performed at location of customer's choosing, duration: max. 10 hours. Conditions: Devices and connection cables are already mounted, price not including travel costs and, if applicable, accommodation expenses. Restrictions: No mechanical (mounting) and electrical (wiring) work performed, no changes (attachments, wiring, programming) to third-party components in the nearby environment.
	S981019	CS30-T-110	Product training	Details: Location and content to be agreed upon, duration: max. 10 hours. Conditions: Price not including travel costs and, if applicable, accommodation expenses. Restrictions: Travel costs and accommodation expenses charged separately and according to expenditure.
	S981021	CS30-V-212	Hourly rate	Details: REA evaluation with creation of a test report, evaluation of the code quality. Conditions: Original bar codes to be provided by the client.

