


Technical data sheet Light curtain receiver Part no.: 50119607 CML720i-R05-160.A/CN-M12



The Sensor People In der Braike 1, 73277 Owen

Leuze electronic GmbH + Co. KG info@leuze.com • www.leuze.com In der Braike 1, 73277 Owen Phone: +49 7021 573-0 • Fax: +49 7021 573-199

Technical data

Leuze

Series	720
Operating principle	Throughbeam principle
Device type	Receiver
Contains	2x BT-NC sliding block
pplication	Object measurement
pecial version	
pecial version	Crossed-beam scanning
	Diagonal-beam scanning
	Parallel-beam scanning
Optical data	
	Cuarantood operating range
Operating range	Guaranteed operating range 0.1 3.5 m
Operating range Operating range limit	Typical operating range
Dperating range limit	0.1 4.5 m
Aeasurement field length	160 mm
Number of beams	32 Piece(s)
Beam spacing	5 mm
leasurement data	
/inimum object diameter	10 mm
-	
lectrical data	
Protective circuit	Polarity reversal protection
	Short circuit protected
	Transient protection
Performance data	
Supply voltage U _B	18 30 V, DC
Residual ripple	0 15 %, From U _B
Open-circuit current	0 135 mA, The specified values refer to the entire package consisting of trans mitter and receiver.
Inputs/outputs selectable	100 1
Output current, max.	100 mA
Input resistance Number of inputs/outputs selectable	6,000 Ω
Type	Inputs/outputs selectable
Voltage type, outputs	DC
Switching voltage, outputs	Typ. U _B / 0 V
Voltage type, inputs	DC
Switching voltage, inputs	high: ≥6V
	low: ≤ 4 V
have the start of	
Input/output 1 Activation/disable delay	1 ms
Activation/disable delay	1113
ime behavior	
Readiness delay	450 ms
	1.36 ms
	30 µs
Cycle time Response time per beam	00 40
Response time per beam	CANopen
esponse time per beam	

S	Service interface				
Туре		IO-Link			
	IO-Link				
	Function	Configuration via software Service			
С	onnection				
N	umber of connections	2 Piece(s)			
PI	ug outlet	Axial			
	Connection 1				
	Function	Configuration interface			
		Connection to transmitter			
		Signal IN Signal OUT			
		Voltage supply			
	Type of connection	Connector			
	Thread size	M12			
	Туре	Male			
	Material	Metal			
	No. of pins	8 -pin			
	Encoding	A-coded			
	Connection 2				
	Function	BUS IN			
		BUS OUT			
	Type of connection	Connector			
	Thread size	M12			
	Туре	Female			
	Material	Metal			
	No. of pins	5 -pin			
	Encoding	A-coded			
Μ	echanical data				
D	esign	Cubic			
Di	imension (W x H x L)	29 mm x 35.4 mm x 235 mm			
He	ousing material	Metal			
	etal housing	Aluminum			
	ens cover material	Plastic			
	et weight	350 g			
	ousing color	Silver			
ту	vpe of fastening	Groove mounting			
		Via optional mounting device			
0	peration and display				
Ту	vpe of display	LED OLED display			
N	umber of LEDs	2 Piece(s)			
	pe of configuration	Software			
,		Teach-in			
0	perational controls	Membrane keyboard			
	nvironmental data				
٨٠	mbient temperature, operation	-30 60 °C			
	mbient temperature, storage	-30 70 °C			
	instant temperature, storage	1010			

Technical data

Leuze

Certifications

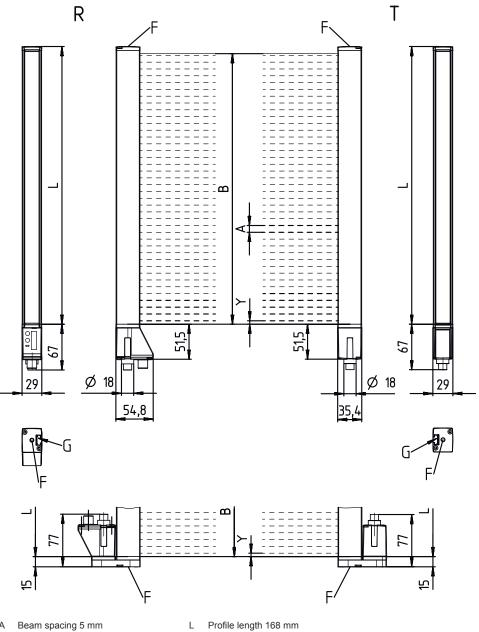
Degree of protection	IP 65
Protection class	III
Certifications	c CSA US
Standards applied	IEC 60947-5-2

Classification

Customs tariff number	90314990
ECLASS 5.1.4	27270910
ECLASS 8.0	27270910
ECLASS 9.0	27270910
ECLASS 10.0	27270910
ECLASS 11.0	27270910
ECLASS 12.0	27270910
ECLASS 13.0	27270910
ETIM 5.0	EC002549
ETIM 6.0	EC002549
ETIM 7.0	EC002549
ETIM 8.0	EC002549

Dimensioned drawings

All dimensions in millimeters



Beam spacing 5 mm А

- В Measurement field length 160 mm
- F M6 thread

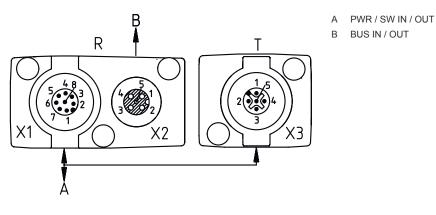
G

- Fastening groove
- Transmitter Т
- Receiver
- R
- Υ 2.5 mm



Dimensioned drawings





Electrical connection

Connection 1

Connection to transmitter Signal IN Signal OUT Voltage supply Type of connection Connector Material No. of pins Encoding	Function	Configuration interface
Signal IN Signal OUT Voltage supply Type of connection Connector Thread size M12 Type Male Material Metal No. of pins 8 -pin		-
Signal OUT Voltage supply Type of connection Connector Thread size M12 Type Male Material Metal No. of pins 8 -pin		
Voltage supply Type of connection Connector Thread size M12 Type Male Material Metal No. of pins 8 -pin		-
Type of connectionConnectorThread sizeM12TypeMaleMaterialMetalNo. of pins8 -pin		C
Type Male Material Metal No. of pins 8 -pin	Type of connection	Connector
Material Metal No. of pins 8 -pin	Thread size	M12
No. of pins 8 -pin	Туре	Male
	Material	Metal
Encoding A-coded	No. of pins	8 -pin
	Encoding	A-coded

Pin Pin assignment

1	V+		
2	I/O 1		
3	GND		
4	IO-Link		
5	I/O 2		
6	RS 485 Tx-		
7	RS 485 Tx+		
8	FE/SHIELD		



Connection 2

Function	BUS IN
	BUS OUT
Type of connection	Connector
Thread size	M12
Туре	Female
Material	Metal
No. of pins	5 -pin
Encoding	A-coded

Electrical connection

Pin	Pin assignment	$-\frac{2}{2}$
1	FE/SHIELD	1
2	n.c.	
3	CAN GND	
4	CAN H	
5	CAN L	

Operation and display

LED	Display	Meaning
1	Green, continuous light	Operational readiness
	Green, flashing	Teach / error
2	Yellow, continuous light	Light path free, with function reserve
	Yellow, flashing	No function reserve
	Off	Object detected

Suitable transmitters

 Part no.	Designation	Article	Description
50119369	CML720i-T05-160.A- M12	Light curtain transmitter	Operating range: 0.1 3.5 m Connection: Connector, M12, Axial, 5 -pin

Part number code

Part designation: CML7XXi-YZZ-AAAA.BCCCDDD-EEEFFF

CML	Operating principle Measuring light curtain
7XXi	Series 720i: 720i series 730i: 730i series
Y	Device type T: transmitter R: receiver
22	Beam spacing 05: 5 mm 10: 10 mm 20: 20 mm 40: 40 mm
AAAA	Measurement field length [mm], dependent on beam spacing
В	Equipment A: Axial connector outlet R: Rear connector outlet
CCC	Interface L: IO-Link /CN: CANopen /PB: PROFIBUS /PN: PROFINET /CV: Analog current and voltage output /D3: RS 485 Modbus

Leuze

Part number code



DDD	Special equipment -PS: Power Setting
EEE	Electrical connection M12: M12 connector
FFF	-EX: Explosion protection
	Note
A	∜ A list with all available device types can be found on the Leuze website at www.leuze.com.

Notes

Observe intended use!
 This product is not a safety sensor and is not intended as personnel protection. The product may only be put into operation by competent persons. Only use the product in accordance with its intended use.



For UL applications:

 For UL applications, use is only permitted in Class 2 circuits in accordance with the NEC (National Electric Code).
 These proximity switches shall be used with UL Listed Cable assemblies rated 30V, 0.5A min, in the field installation, or equivalent (categories: CYJV/ CYJV7 or PVVA/PVVA7)

Accessories

Connection technology - Connection cables

 Part no.	Designation	Article	Description
50132079	KD U-M12-5A-V1- 050	Connection cable	Connection 1: Connector, M12, Axial, Female, A-coded, 5 -pin Connector, LED: No Connection 2: Open end Shielded: No Cable length: 5.000 mm Sheathing material: PVC

Connection technology - Interconnection cables

	Part no.	Designation	Article	Description
	50129781	KDS DN-M12-5A- M12-5A-P3-050	Interconnection cable	Suitable for interface: DeviceNet, CANopen Connection 1: Connector, M12, Axial, Female, A-coded, 5 -pin Connection 2: Connector, M12, Axial, Male, A-coded, 5 -pin Shielded: Yes Cable length: 5,000 mm Sheathing material: PUR

Accessories

Leuze

Connection technology - Y distribution cables

	Part no.	Designation	Article	Description
	50118183	K-Y1 M12A-5m- M12A-S-PUR	Interconnection cable	Connection 1: Connector, M12, Axial, Female, A-coded, 5 -pin Connection 2: Connector, M12, Axial, Male, A-coded, 5 -pin Connection 3: Connector, M12, Axial, Female, A-coded, 8 -pin Shielded: Yes Cable length fork 1: 5,000 mm Cable length fork 2: 150 mm Sheathing material: PUR
	50118185	K-YCN M12A-M12A- S-PUR	Interconnection cable	Suitable for interface: CANopen Connection 1: Connector, M12, Axial, Male, A-coded, 5 -pin Connection 2: Connector, M12, Axial, Female, A-coded, 5 -pin Connection 3: Connector, M12, Axial, Male, A-coded, 5 -pin Shielded: Yes Cable length fork 1: 250 mm Cable length fork 2: 350 mm Sheathing material: PUR

Connection technology - Terminating resistors

 Part no.	Designation	Article	Description
50040099	TS 01-5-SA	Terminator plug	Suitable for: DeviceNet, CANopen Function: Bus termination Connection 1: Connector, M12, Axial, Male, A-coded, 5 -pin

Mounting technology - Mounting brackets

 Part no.	Designation	Article	Description
 50142900	BT 700M.5-2SET	Mounting device set	Design of mounting device: Bracket mounting Fastening, at system: Through-hole mounting, T slotted hole Mounting bracket, at device: Screw type, Sliding block Type of mounting device: Rigid Material: Steel

Services

	Part no.	Designation	Article	Description
y; U	S981001	CS10-S-110	Start-up support	Details: Performed at location of customer's choosing, duration: max. 10 hours. Conditions: Devices and connection cables are already mounted, price not including travel costs and, if applicable, accommodation expenses. Restrictions: No mechanical (mounting) and electrical (wiring) work performed, no changes (attachments, wiring, programming) to third-party components in the nearby environment.
	S981005	CS10-T-110	Product training	Details: Location and content to be agreed upon, duration: max. 10 hours. Conditions: Price not including travel costs and, if applicable, accommodation expenses. Restrictions: Travel costs and accommodation expenses charged separately and according to expenditure.

Accessories





♦ A list with all available accessories can be found on the Leuze website in the Download tab of the article detailed page.