2D/3D Profile Sensor

MLSL131 Part Number



LASER

- Blue light for applications on metal, organic or semi-transparent materials
- Compact, lightweight design even suitable for robot applications
- Precise measuring range resolution X (> 1200 measuring points)
- Up to 3.6 million measuring points per second

2D/3D Profile Sensors project a laser line onto the object to be detected and generate an accurate, linearized height profile with an internal camera which is set up at a triangulation angle. Thanks to its uniform, open interface, the weCat3D series can be incorporated by means of the DLL program library or the GigE Vision standard without an additional control unit. Alternatively, wenglor offers its own software packages for implementing your application.



Technical Data

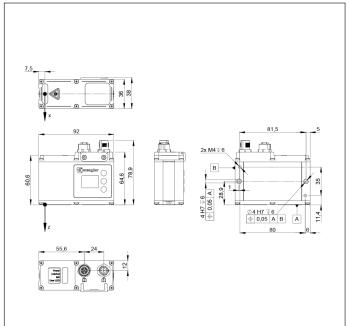
Optical Data	
Working range Z	72108 mm
Measuring range Z	36 mm
Measuring range X	2734 mm
Linearity Deviation	18 <i>µ</i> m
Resolution Z	3,35,2 <i>μ</i> m
Resolution X	2228 μm
Light Source	Laser (blue)
Wavelength	405 nm
Laser Class (EN 60825-1)	2M
Environmental conditions	
Ambient temperature	045 °C
Storage temperature	-2070 °C
Max. Ambient Light	5000 Lux
EMC	DIN EN 61000-6-2; 61000-6-4
Shock resistance per DIN IEC 68-2-27	30 g / 11 ms
Vibration resistance per DIN IEC 60068-2-6	6 g (1055 Hz)
Electrical Data	
Supply Voltage	1830 V DC
Current Consumption (Ub = 24 V)	300 mA
Measuring Rate	2004000 /s
Subsampling	8004000 /s
Inputs/Outputs	4
Switching Output Voltage Drop	< 1,5 V
Switching Output/Switching Current	100 mA
Short Circuit Protection	yes
Reverse Polarity Protection	yes
Overload Protection	yes
Interface	Ethernet TCP/IP
Baud Rate	100/1000 Mbit/s
Protection Class	III
FDA Accession Number	1610454-001
Mechanical Data	
Housing Material	Aluminium; Plastic
Degree of Protection	IP67
Connection	M12 × 1; 12-pin
Type of Connection Ethernet	M12 × 1; 8-pin, X-cod.
Optic Cover	Plastic, PMMA
Weight	290 g
Web server	yes
Push-Pull	
Connection Diagram No.	1022 1034
Control Panel No.	X2 A22
Suitable Connection Equipment No.	50 87
Suitable Mounting Technology No.	343

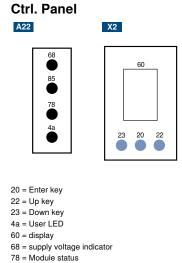
Complementary Products

Connection cables
Control Unit
Cooling Unit ZLSK001
Protective Housing ZLSS003
Protective Screen Retainer ZLSS001
Software
Switch EHSS001

weCat3D

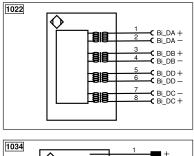






85 = Link/Act LED

All dimensions in mm (1 mm = 0.03937 Inch)

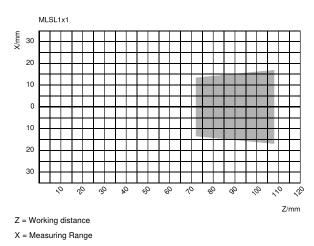


	0		
			RxD
			TxD
1034			RDY
1004			GND
	$ \rangle$ $-$	3 F/A1	CL
		4 F/A2	E/A
		5 E/A3	۲
		6 E/A4	PoE
		/ En A	IN
		8 En Ā	OSSD
	ENCODER	9 En B	Signal
	RS 422		
	(TTL)		BI_D+/-
		12 En O	EN0 RS422
		2 En Ō	PT

Legend						
+	Supply Voltage +	nc	Not connected	ENBRS422	Encoder B/B (TTL)	
-	Supply Voltage 0 V	U	Test Input	ENA	Encoder A	
~	Supply Voltage (AC Voltage)	Ū	Test Input inverted	ENв	Encoder B	
A	Switching Output (NO)	W	Trigger Input	Amin	Digital output MIN	
Ā	Switching Output (NC)	W-	Ground for the Trigger Input	Amax	Digital output MAX	
V	Contamination/Error Output (NO)	0	Analog Output	Аок	Digital output OK	
V	Contamination/Error Output (NC)	O-	Ground for the Analog Output	SY In	Synchronization In	
E	Input (analog or digital)	BZ	Block Discharge	SY OUT	Synchronization OUT	
Т	Teach Input	Amv	Valve Output	Olt	Brightness output	
Z	Time Delay (activation)	а	Valve Control Output +	M	Maintenance	
S	Shielding	b	Valve Control Output 0 V	rsv	Reserved	
RxD	Interface Receive Path	SY	Synchronization	Wire Colo	e Colors according to DIN IEC 60757	
TxD	Interface Send Path	SY-	Ground for the Synchronization	BK	Black	
RDY	Ready	E+	Receiver-Line	BN	Brown	
GND	Ground	S+	Emitter-Line	RD	Red	
CL	Clock	-	Grounding	OG	Orange	
E/A	Output/Input programmable	SnR	Switching Distance Reduction	YE	Yellow	
0	IO-Link	Rx+/-	Ethernet Receive Path	GN	Green	
PoE	ower over Ethernet	Tx+/-	Ethernet Send Path	BU	Blue	
IN	Safety Input	Bus	Interfaces-Bus A(+)/B(-)	VT	Violet	
OSSD	Safety Output	La	Emitted Light disengageable	GY	Grey	
Signal	Signal Output	Mag	Magnet activation	WH	White	
BI_D+/-	Ethernet Gigabit bidirect. data line (A-D)	RES	Input confirmation	PK	Pink	
ENo RS422	Encoder 0-pulse 0/0 (TTL)	EDM	Contactor Monitoring	GNYE	Green/Yellow	
PT	Platinum measuring resistor	ENARS422	Encoder A/Ā (TTL)			



Measuring field X, Z



CULUSTED US. CONT. EQ. Tabl. / E189727 UK CA CE RoHS *****